


ULTRA HIGH-DENSITY, HIGH-SPEED OPEN-PIN-FIELD ARRAYS

(0.80 mm) .0315" PITCH



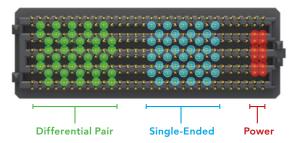
FEATURES & BENEFITS

- 0.80 mm (.0315") pitch grid
- 50% board space savings versus .050" (1.27 mm) pitch arrays
- Performance up to 28 Gbps NRZ/56 Gbps PAM4
- Rugged Edge Rate® contact system
- Up to 500 I/Os
- 7 mm and 10 mm stack heights
- Solder charge terminations for ease of processing
- Lower insertion/withdrawal forces



0.80 mm pitch vs. 1.27 mm pitch (60 pins shown)

MAXIMUM GROUNDING & ROUTING FLEXIBILITY

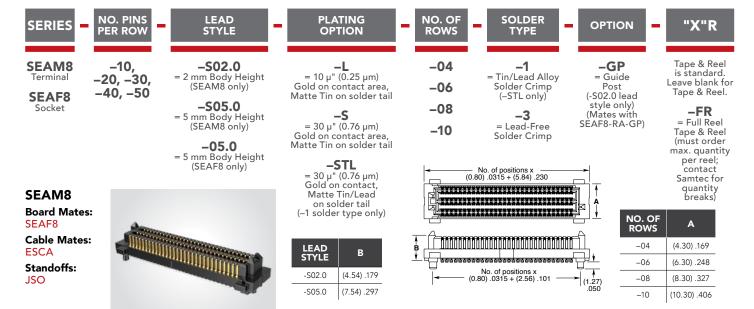


KEY SPECIFICATIONS

SERIES	INSULATOR MATERIAL	CONTACT MATERIAL	OPERATING TEMP RANGE	PLATING	CURRENT RATING	VOLTAGE RATING	LEAD-FREE SOLDERABLE
SEAM8	Black LCP	Copper Alloy	−55 °C to +125 °C	Au or Sn over 50 μ" (1.27 μm) Ni	1.3 A per pin (10 adjacent pins powered)	220 VAC	Yes
SEAF8							
SEAF8-RA					1.1 A per pin (10 adjacent pins powered)	240 VAC	



(0.80 mm) .0315" PITCH • ULTRA HIGH-DENSITY ARRAYS

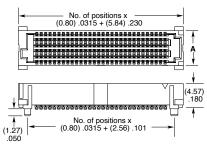


SEAF8 Board Mates: SEAM8

Cable Mates: ESCA

Standoffs: JSO





View complete specifications at: samtec.com?SEAM8

View complete specifications at: samtec.com?SEAF8

MATED HEIGHTS*

SEAF8 LEAD	SEAM8 LEAD STYLE			
STYLE	-S02.0	-S05.0		
-05.0	(7.00) .276	(10.00) .394		

^{*}Processing conditions will affect mated height.

Note:

Polyimide Pick & Place Pad standard without specifying -K.



-20, -30, **-40, -50**

PLATING

OPTION

 $-S \\ = 30 \ \mu^{\text{"}} \ (0.76 \ \mu\text{m}) \\ \text{Gold on contact area,}$

Matte Tin on solder tail

NO. OF **ROWS**

-04

(-50)

positions

only)

-08

-10

SOLDER TYPE

-2

= Lead-Free Solder Crimp





-GP

= Guide

Post

Holes

Tape & Reel

"X"R

is standard. Leave blank for Tape & Reel.

-FR

= Full Reel Tape & Reel (must order max quantity per reel; contact Samtec for quantity breaks)

SEAF8-RA	
(Right-angle)	

Board Mates: SEAM8

Cable Mates: ESCA

Some sizes, styles and options are non-standard, non-returnable

Notes:



No.	

NO. OF ROWS	A	В
-04	(12.48) .491	(7.46) .294
-08	(16.48) .649	(11.46) .451
-10	(18.48) .728	(13.46) .530

5 5

)	NO. PINS PER ROW	С	D
	-20	(29.62) 1.166	(24.12) .950
	-30	(37.62) 1.481	(32.12) 1.265
	-40	(45.62) 1.796	(40.12) 1.580
	-50	(53.62) 2.111	(48.12) 1.894

View complete specifications at: samtec.com?SEAF8-RA